eco+plus® Lead Free SOLUTIONS you can TRUST

Contents

Product Outline

Properties

Curing Condition/ Strength

Temp.-Viscosity Curve

Viscosity Stability

Printability

Biased Humidity Test

Heat Slump Property


Available Containers

Handling Guide

Surface Mount Adhesive

Surface Mount Adhesive for Printing JU-50P

Product Information



Disclaimer:

This Product Information contains product performance assessed strictly according to our own test procedures and is not the guaranteed results at end-users. Please conduct thorough process optimization before mass production application.



Product Outline

Properties

Curing Condition/ Strength

Temp.-Viscosity Curve

Viscosity Stability

Printability

Biased Humidity Test

Heat Slump Property

Available Containers

Handling Guide

Product Outline

- Printing application adhesive to hold down surface mount devices prior to soldering
- No use of "Bisphenol A," one of the substances of very high concern (SVHC)*1
- Stable dispense shape during continuous use
- Fine pattern printing available
- Post curing adhesive ensures high electrical reliabilities
- Superior heat slump resistance allows it to retain its height during the curing process





^{*1:} Substances of Very High Concern (SVHC) are a list of substances the European Chemical Agency (ECHA) is monitoring that are candidates of the "candidate list" which requires special permission prior to continue using the applicable substances.





3

Contents

Product Outline

Properties

Curing Condition/ Strength

Temp.-Viscosity Curve

Viscosity Stability

Printability

Biased Humidity Test

Heat Slump Property

Available Containers

Handling Guide

Properties – Before Curing

Purpose			Printing Application	
Product Name			JU-50P	
Property Condition / Note / [un		Condition / Note / [unit]	Performance	
	Composition	-	Epoxy resin	
	Appearance/ Color	Visual observation	Paste, red	
Before	Specific Gravity	25°C, pycnometer	1.51	
	Viscosity	Malcom PCU-205, 25 °C 10rpm [Pa⋅s]	150±25	
Curing	Non-volatile Content	105 °C,180 minutes [%]	>99.0	
	Shelf Life	Refrigerated (10 °C)	6 months	
		25 °C	1 month	
	Copper Plate Corrosion	40 °C, 95%RH, after 240 hours	No anomalies	

Above results are measured performances in a lab setting and are not guaranteed performance.







JU-50P

Product Outline

Contents

Properties

Curing Condition/ Strength

Temp.-Viscosity Curve

Viscosity Stability

Printability

Biased Humidity Test

Heat Slump Property

Available Containers

Handling Guide

Properties – After Curing

Purpose			Printing Application
Product Name			JU-50P
	Property	Condition/ Note/ [unit]	Performance
After curing	Appearance/ Color	Visual observation	Solid, reddish brown
	Copper Plate Corrosion	40 °C,90%RH, after 240 hours*1	No anomalies
	Solder Resistance	Solder bath: SAC305, 250 °C X10sec./ 3216R*1	No anomalies
	Solvent Resistance	Soak in solvents (IPA, acetone) for 1 hour / 3216R*1	No anomalies
	Surface Insulation Resistance	Initial (out of chamber), [Ω], JIS Z 3197 comb-pattern PCB, 200 μ m flat application*2	>1.0X10 ¹⁴
		85 °C, 85%RH, after 168 hours, in chamber* ² [Ω]	>1.0X10 ⁹
		85 °C, 85%RH,after 168 hours, out of chamber*2 [Ω]	>1.0X10 ¹³
	Moisture Absorption	1 hours, in accordance with JIS K 6911 [%]*3	<1.0
	Grass Transition Temperature	DSC,10 °C /min, room temp. ~200°C, 2nd run [°C]	97

Above results are measured performance in a lab setting and are not guaranteed performance. Test samples are cured under following condition depending on the amount of application for the respective test.
*1: 130 °C X90sec., *2 130 °C X10min., *3 130 °C X60min.







Product Outline

Properties

Curing Condition/ Strength

Temp.-Viscosity Curve

Viscosity Stability

Printability

Biased Humidity Test

Heat Slump Property

Available Containers

Handling Guide

Curing Condition/ Strength

< Test Method >

Print the adhesive on a glass-epoxy PCB using a $150\mu m$ thick stencil with $0.8mm\Phi$ aperture. Mount 3216 chip resistors and cure the adhesive. Let the board cool down to room temperature and measure the adhesion strength using a bond tester.

< Test Condition and Equipment >

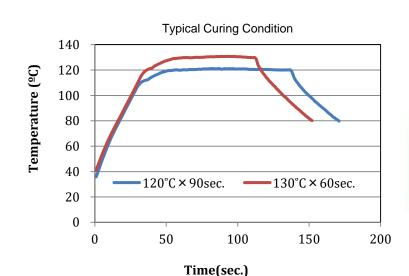
Test Equipment: Multi-purpose bond tester 4000Plus (Nordson DAGE)

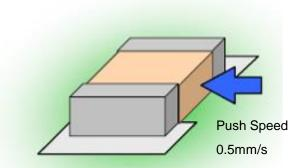
Test Condition: Push strength test, push speed 0.5mm/ sec., room temperature

PCB: FR-4 grade glass-epoxy PCB

Heat Source: Reflow simulator, SMT SCOPE SK-5000 (Sanyo-Seiko)

Sample Size: 32 chips per curing condition









Product Outline

Properties

Curing Condition/ Strength

Temp.-Viscosity Curve

Viscosity Stability

Printability

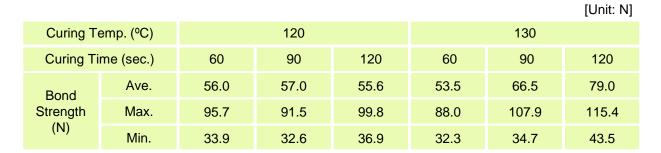
Biased Humidity Test

Heat Slump Property

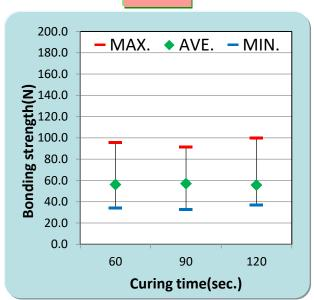
Available Containers

Handling Guide

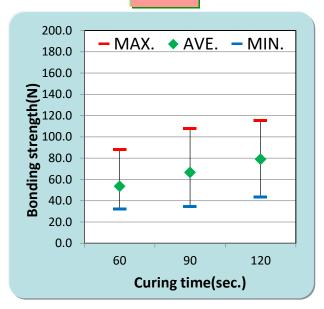
Curing Condition/ Strength



120 °C



130 °C



Recommended curing condition is 120 °C for 90 seconds or longer and 130 °C for 60 seconds or longer.





Product Outline

Properties

Curing Condition/ Strength

Viscosity Stability

Printability

Biased Humidity Test

Heat Slump Property

Available Containers

Handling Guide

Temperature-Viscosity Curve

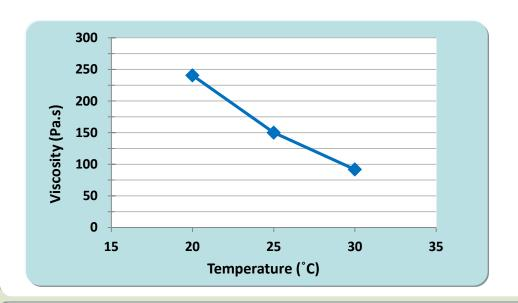
<Test Method>

Measure the viscosity at each test condition.

<Condition>

Equipment: PCU-205 (Malcom)

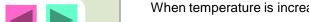
Test Condition: 10rpm



<Viscometer Malcom PCU-205>



Temp. (°C)	Viscosity (Pa.s)
20	240.5
25	150.0
30	91.7







JU-50P

Contents

Product Outline

Properties

Curing Condition/ Strength

Temp.-Viscosity Curve

Viscosity Stability

Printability

Biased Humidity Test

Heat Slump Property

Available Containers

Handling Guide

Viscosity Stability

Test condition

Print (knead) Adhesive on the sealed-up stencil continually up for 24 hours to observe viscosity variation.

•Squeegee: Metal blade, Angle - 60°

Viscosity:

PCU-205, Malcom 10rpm, 25°C

•Squeegee speed : 30mm/sec.

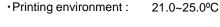
·Bonding Strength:

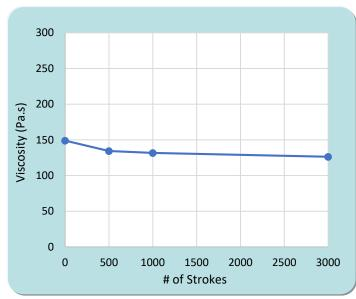
See "Cure condition / Strength"

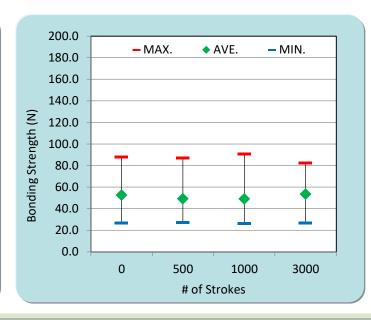
• Print stroke : 300mm

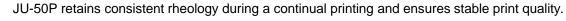
Curing :

130°C x 90sec.









Also, no degradation in bonding strength shall occur due to the continual rolling on the stencil.









Product Outline

Properties

Curing Condition/ Strength

Temp.-Viscosity Curve

Viscosity Stability

Printability

Biased Humidity Test

Heat Slump Property

Available Containers

Handling Guide

Printability

<Test Method>

According to recommended print conditions, perform print test and determine threshold value to each stencil thickness.

<Test Conditions>

Substrate: Glass epoxy FR-4

Stencil: t=150, 200, 250 μm, Laser cut

Squeegee: Metal blade, Angle- 55°

Print speed: 20mm/sec.

Print pressure: 50N

Stencil separation 1mm/sec.

speed:

Atmosphere 23.0~25.0°C (40~60%RH)













Product Outline

Properties

Curing Condition/ Strength

Temp.-Viscosity Curve

Viscosity Stability

Printability

Biased Humidity Test

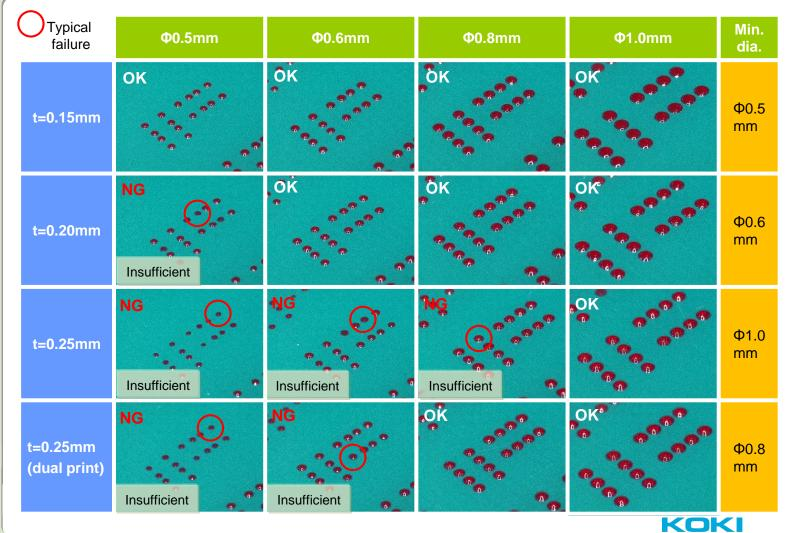
Heat Slump Property

Available Containers

Handling Guide



Printability (Circles)







Product Outline

Properties

Curing Condition/ Strength

Temp.-Viscosity Curve

Viscosity Stability

Printability

Biased Humidity Test

Heat Slump Property

Available Containers

Handling Guide



Printability (Lines)

Typical failure	0.3mm×0.15mm	0.4mm×0.15mm	0.5mm × 0.2mm	Min. apertuer
t=0.15mm	σκ	OK	OK //	0.3mm × 0.15mm
t=0.20mm	Insufficient	оқ	OK J	0.4mm×0.15mm
t=0.25mm	Insufficient	Insufficient	OK	0.5mm×0.2mm
t=0.25mm (dual print)	Insufficient	Insufficient	OK MANAGEMENT OF THE PROPERTY	0.5mm × 0.2mm



Product Outline

Properties

Curing Condition/ Strength

Temp.-Viscosity Curve

Viscosity Stability

Printability

Biased Humidity Test

Heat Slump Property

Available Containers

Handling Guide

Biased Humidity Test

<Test Method>

Measure the surface insulation resistance in a consistent temperature/humidity chamber while applying bias voltage.

<Test Condition>

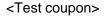
Test PCB: Comb-pattern board defined by JIS Z 3197
Application: Print with squeegee covering the comb patterns


Thickness: 200µm

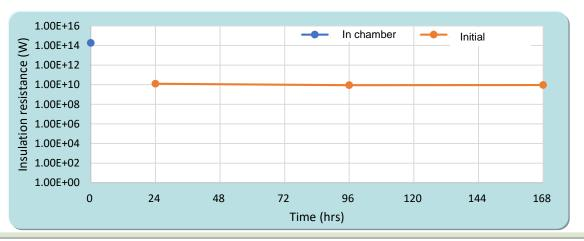
Curing Condition: 130°C x 10minutes

Test duration: 168hrs Bias voltage: 50V Measurement voltage: 100V

Chamber condition: 85 °C/85%RH







JU-50P showed good surface insulation resistance.









Product Outline

Properties

Curing Condition/ Strength

Temp.-Viscosity Curve

Viscosity Stability

Printability

Biased Humidity Test

Heat Slump Property

Available Containers

Handling Guide

Heat Slump Property

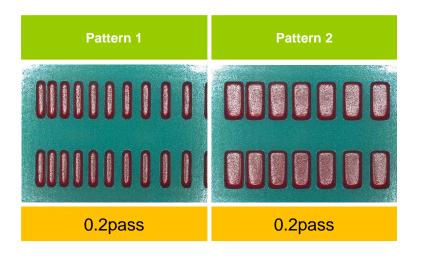
<Test Conditions>

Substrate: Glass epoxy FR-4

Stencil: t=200 μm, Laser cut

Apertures: See right

Curing: 130 °C x 10 min.



Pattern gap 0.30.5 0.7 0.9 1.1

Pattern 1 Aperture size

3.0X0.7mm

Pattern gap

0.3 0.5 0.7 0.9 1.1 | (mm)

Pattern 2

Aperture size 3.0X1.5mm







JU-50P showed almost no heat slump during curing process..





Available Containers

Contents

Product Outline

Properties

Curing Condition/ Strength

Temp.-Viscosity Curve

Viscosity Stability

Printability

Biased Humidity Test


Heat Slump Property

Available Containers

Handling Guide



JU-50P is available in a variety of containers as shown below.







Available Containers

Contents

Product Outline

Properties

Curing Condition/ Strength

Temp.-Viscosity Curve

Viscosity Stability

Printability

Biased Humidity Test

Heat Slump Property

Available Containers

Handling Guide

Name and capacity of the Containers No.1~5 in the previous page are as shown in the table below.

No	Name of Container	Capacity (g)
1	Proflow	200
2	Tube	300
3	AD Cartridge	360
4	12oz Cartridge	320
5	Poly container	1000

Please contact your KOKI sales representatives for details and availability in any other type of containers not listed herein.







JU-50P

Contents

Product Outline

Properties

Curing Condition/ Strength

Temp.-Viscosity Curve

Viscosity Stability

Printability

Biased Humidity Test

Heat Slump Property

Available Containers

Handling Guide

Handling Guide

- 1. Recommended Printing Conditions
 - (1) Squeegee

1. Kind : Flat

2. Material : metal, urethane, plastic blade

3. Pressure : Lowest

4. Squeegee speed : 10~20mm/sec.

(2) Stencil

1. Thickness : 150~250μm See "Printability"

2. Separation speed : 0.5~10mm/sec.

3. Snap-off distance : <0mm

4. Stancil Cleaning :溶剤はアセトンを推奨します。メタルマスク洗浄機やブラシ、超音波装置を用いてください。

IPAなどのアルコール系溶剤でも洗浄可能ですが、微細な開口で除去されにくい傾向に

ありますので、避けてください。

これはアルコールに含まれるヒドロキシル基が接着剤の硬化反応を僅かに促進させる

ためです。

また、水系の洗浄剤は、洗浄力が弱く、推奨しません。

(3) Ambiance

Temperature : 22~27°C
 Humidity : 40~60%RH









Product Outline

Properties

Curing Condition/ Strength

Temp.-Viscosity Curve

Viscosity Stability

Printability

Biased Humidity Test

Heat Slump Property

Available Containers

Handling Guide



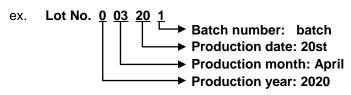
Handling Guide

- 2. Recommended curing condition:
 - (1) 120°C x >90sec.
 - (2) 130°C x >60sec.
- 3. Shelf life
 - (1) 0~10°C: 6 months from manufacturing date
 - (2) 25°C: 1 month from manufacturing date
- 4. Caution
 - (1) This product shall be refrigerated (0~10°C)
 - (2) Bring back to room temperature before placing in the printer.

Rapidly heating the product in the container will cause the adhesive to expand and cause unstable performance.

- (3) Once the material is worked on the stencil, the leftover should be kept in a separate container.
- (4) Refer to the product's SDS for other guidance.

* How to interpret lot number



Recommended Curing Profile: Lower limit of curing temperature and time

